

# Hydro MicroScreen™ ROI Report for the Pulp & Paper Processing Industries

Anthony Kolanko Industrial Business Manager





### Introduction

The production of paper uses a lot of water, and that water can contain a range of organic and inorganic materials—including grit, sawdust and paper fibers.

Treating and disposing of this wastewater represents a significant cost of operations.

With ever-increasing demands on production, however, plants are often constrained by space or by existing wastewater treatment options and are limited in their ability to address water use as a way to improve profitability.

Our technologies can help you to reduce wastewater treatment costs, protect expensive downstream processes, increase your by-product recapture, and help you to reuse your water faster and more efficiently.

This sample report illustrates what level of increased profitability and ROI a pulp or paper business could expect to achieve by installing a Hydro MicroScreen™ system.

### **Operating Parameters**

Having operated our technologies at a range of sawmills, pulping facilities and paper production plants in the US we have selected parameters for the ROI model that represent a reasonable average facility.

Daily hours of operation: 1–10

 Average treatment volume: 0-800 gpm

■ TSS: 0-7,500 mg/l

These numbers are indicative only, however, as all operating conditions are different—you can visit our online ROI calculator to calculate your own savings.

#### Caveats

Our cost and cost savings calculations are based on observed sewer discharge costs and operational cost measurements taken from sawmills, pulp and paper processing plants in the US.

Some necessary assumptions have been made in order to simplify calculation.

The cost savings only take into account sewer discharge costs—secondary cost benefits such as increased efficiency, water and waste recycling and reuse, reduced maintenance etc have not been factored into the calculations, so are additional to these numbers.



### **Scenarios**

## Scenario 1: Savings versus hours of operation

Average flow rate: 640 gpm

TSS level: 2,900 mg/l

Daily hours of operation: 1-12

For this model we selected an average flow rate of 640 gpm, and influent TSS levels of 2,900 mg/l, which were average real-world conditions at a US paper packaging production facility that we tested, and we varied the daily hours of operation in order to examine the effect of different operational periods.

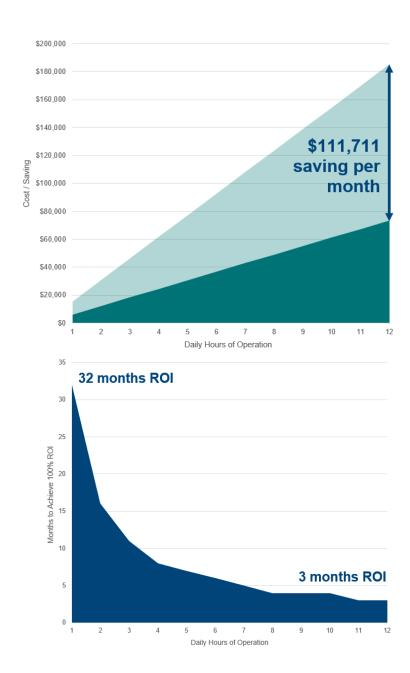
Daily operation hours ranged from 1 hour per day to 12 hours per day.

Under these conditions the cost of discharging untreated effluent to the sewer ranges from \$15,440 per month to \$185,286 per month.

In this model if a plant were to install a single Hydro MicroScreen<sup>™</sup> treatment unit then it could make savings on sewer disposal costs from \$9,309 per month to as much as \$111,711 per month, with the unit potentially achieving 100% ROI in as little as 3 months if operated for 12 hours a day.

Monthly savings: \$9.3K-\$111.7K

Yearly savings: \$111.7K-\$1.3M





### Scenario 2: Savings versus volume of treatment flow

Average flow rate: 67-800 gpm

TSS level: 2,900 mg/l

Daily hours of operation: 10

For this model we assumed that the plant would operate the treatment equipment for 10 hours a day, and we retained the same levels of TSS as in Scenario 1.

We varied the average volume of influent to be treated, in order to look at the effect of different flow capacities that plants might face.

We modeled flows in the range of 67 gpm to 800 gpm.

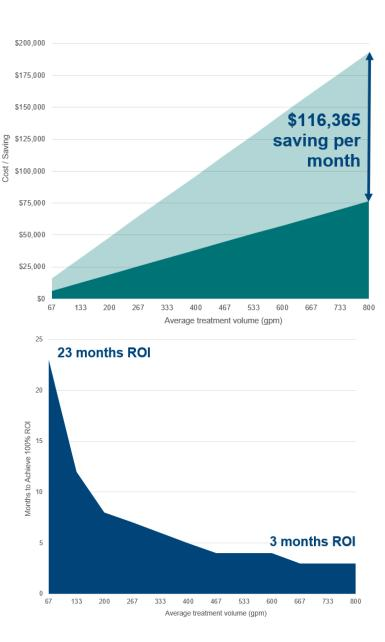
In this scenario the cost of discharging untreated effluent to the sewer ranges from \$16,164 per month to \$ 193,006 per month.

Under these conditions, if a plant were to install a Hydro MicroScreen™ treatment unit then it could cut the cost of sewer disposal by \$9,746 per month to \$116,365 per month.

In this scenario, under the highest flow conditions, the unit would deliver 100% ROI in around 3 months.

Monthly savings: \$9.7K-\$116.4K

Yearly savings: \$116.4K-\$1.4M





### Scenario 3: Savings versus influent loading level

Average flow rate: **640 gpm** TSS level: **625–7,500 mg/l** 

Daily hours of operation: 10

In the final scenario we set the daily hours of operation at 10 and the average influent volume at 100 gpm.

We varied the TSS influent levels from 625 mg/l to 7,500 mg/l in order to illustrate the impact of different influent loading rates on costs and potential savings.

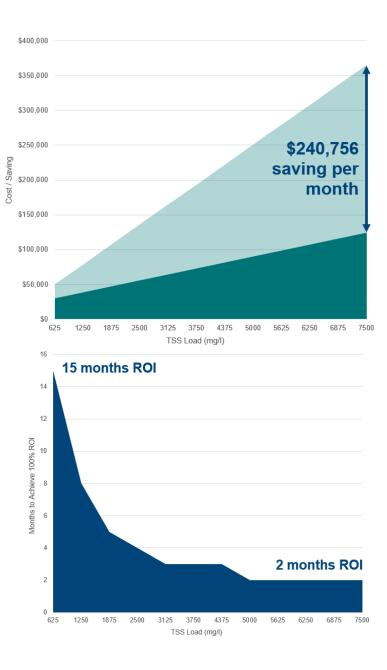
With these parameters the cost of discharging untreated effluent to the sewer ranges from \$50,077 per month to \$365,353 per month.

In this scenario, if a plant were to install a Hydro MicroScreen<sup>™</sup> treatment unit then it could cut the cost of sewer disposal by \$20,063 per month to \$240,756 per month.

In this scenario, under the highest levels of TSS loading, the unit would achieve 100% ROI in around 2 months.

Monthly savings: **\$20.1K-\$240.8K** 

Yearly savings: \$240.8K-\$2.8M





### Conclusion

Based on the model, sewer discharge costs increase linearly in line with increased operational use, flow and TSS loading. This is probably unsurprising, as these costs are a function of the TSS in the effluent that is discharged—and the more a plant's treatment system is operated and the higher the influent concentrations and the flows that it has to handle, the more effluent that it will discharge.

What might be more surprising, however, is that the savings increase linearly also. Each Hydro MicroScreen™ system is optimized for a plant's specific operating conditions, meaning that it continues to screen influent effectively up to maximum flow rates and loading levels.

What this means is that as the inputs increase, so does the output—and the cost savings therefore scale accordingly.

This suggests that those pulp, paper and packaging production facilities with heaver loading rates, flows or hours of operation are likely to see greater benefits from inserting a treatment system such as this into their operational processes.

It's important to note some aspects not captured by the calculations within this model, but which also improve profitability.

Firstly, recovered material may be reused—not least in terms of being returned to the papermaking process. Secondly, treated water may be recycled and reused for activities such as clean in place.

Finally, greater removal of TSS reduces the loading on further downstream treatment systems such as dissolved air flotation (DAF), thereby increasing the treatment efficiency of the plant overall.

#### Learn more

To learn more about how Hydro International technologies can help meat and poultry processors to improve profitability search Hydro International Pulp & Paper online or visit hydroint.com/pulp-paper.

To find out how much your facility could save, visit microscreenroicalculator. hydro-int.com.

If you'd like to speak to an expert, visit **hydro-int.com/contact-us** to find your nearest representative.